### The Resurgence of Reference Quality Genomes using 3rd Gen Sequencing Michael Schatz

Dec 9, 2014 American Museum of Natural History





### Outline

### I. Assembly theory

- I. Assembly by analogy
- 2. De Bruijn and Overlap graph
- 3. Coverage, read length, errors, and repeats

### 2. Sequencing and Assembly options

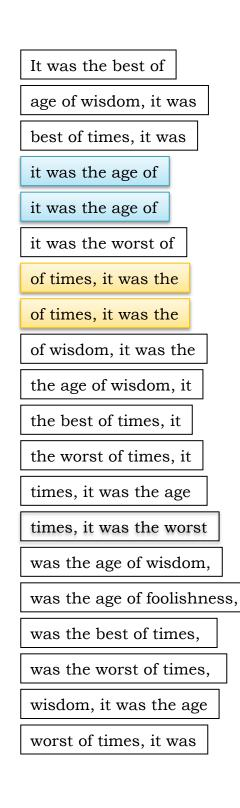
- I. Illumina/ALLPATHS-LG
- 2. Pacific Biosciences
- 3. Oxford Nanopore
- 3. Summary & Recommendations

### Shredded Book Reconstruction

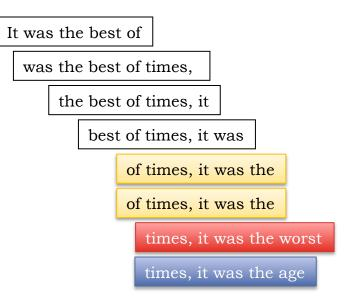
Dickens accidentally shreds the first printing of <u>A Tale of Two Cities</u>
 – Text printed on 5 long spools

It was	s thevbesthef	bes <b>tinfes</b> nite	syais tilaes toloristor	of times,	it was the	a <b>ggobf</b>	v <b>isisolo</b> mit	itwavashe	abe aga	ofistolistanes	as,
It was the vassthe of times, it was the he worst of times, it was the threase agevois divised out wits the vasset be fage is the sheases,											
It was	s tinevasbetet	bésimésiniter	yas walaelworstr	of times.eis	t, it was the	age of w	<b>visdom,</b> i	it was t	he age of	f i <b>sbolisk</b> ne	ss,
It was	s t the sold se	<b>bésimes</b> inites	s, vitasvabælveonstr	of times,es	it was the	age of	vi <b>sciscio</b> ,nit,	, <b>itavas</b> ht	hæg <b>age</b> f f	o <b>olisbolisbne</b>	ss,
It w	valst tilnæsbidiset	<b>b£sime</b> simei	s, utawabelwoonstr	of of times	, it was the	age of o	fi <b>vdsdo</b> mi,	itawatsht	hæge ælgfæ	olisbolistsne:	ss,

- How can he reconstruct the text?
  - 5 copies x 138, 656 words / 5 words per fragment = 138k fragments
  - The short fragments from every copy are mixed together
  - Some fragments are identical



### **Greedy Reconstruction**



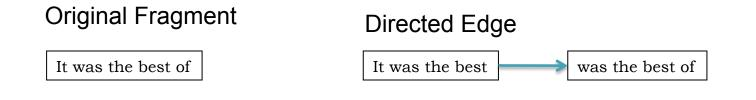
The repeated sequence make the correct reconstruction ambiguous

• It was the best of times, it was the [worst/age]

Model the assembly problem as a graph problem

### de Bruijn Graph Construction

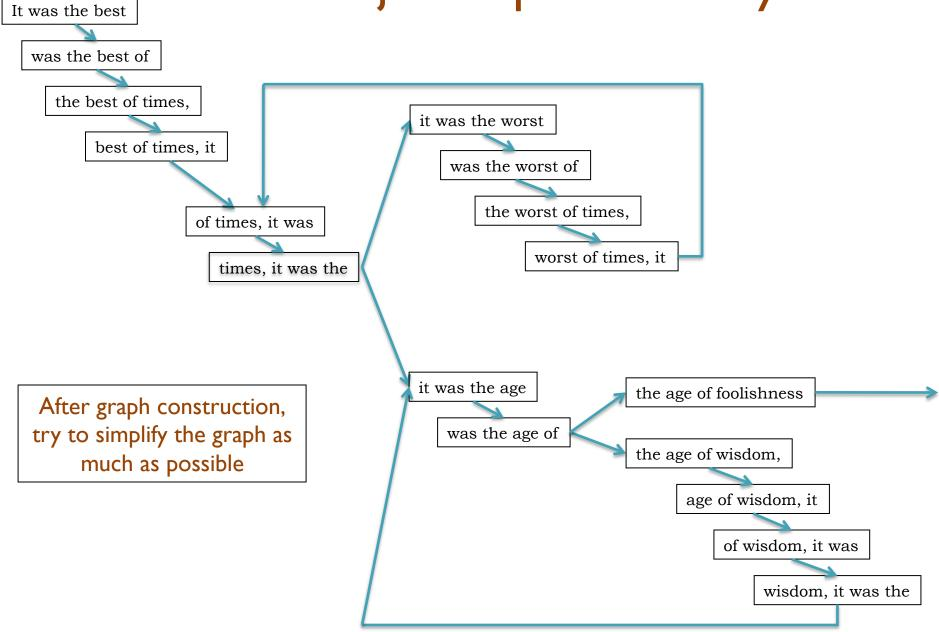
- $D_k = (V, E)$ 
  - V = All length-k subfragments (k < l)
  - E = Directed edges between consecutive subfragments
    - Nodes overlap by k-1 words



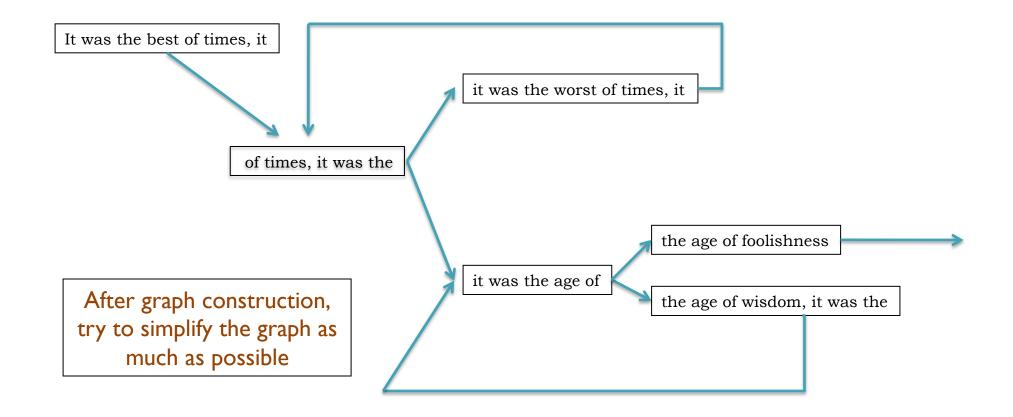
- Locally constructed graph reveals the global sequence structure
  - Overlaps between sequences implicitly computed

de Bruijn, 1946 Idury and Waterman, 1995 Pevzner, Tang, Waterman, 2001

# de Bruijn Graph Assembly

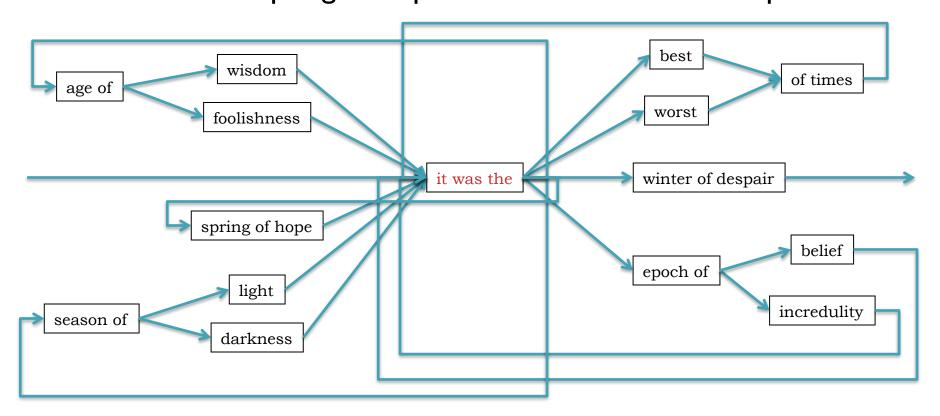


### de Bruijn Graph Assembly



### The full tale

... it was the best of times it was the worst of times ...
... it was the age of wisdom it was the age of foolishness ...
... it was the epoch of belief it was the epoch of incredulity ...
... it was the season of light it was the season of darkness ...
... it was the spring of hope it was the winder of despair ...



### N50 size

Def: 50% of the genome is in contigs as large as the N50 value



N50 size = 30 kbp (300k+100k+45k+45k+30k = 520k >= 500kbp)

### A greater N50 is indicative of improvement in every dimension:

- Better resolution of genes and flanking regulatory regions
- Better resolution of transposons and other complex sequences
- Better resolution of chromosome organization
- Better sequence for all downstream analysis

## Milestones in Genome Assembly

Name Trill 187 Advanta (N 1977)

#### articles

#### Nucleotide sequence of bacteriophage $\Phi$ X174 DNA


E. Sangar, G. M. Ant, R. G. Barrell, N. L. Brower, A. R. Couban, J. C. Fidder, C. A. Batchines (IF, P. M. Shevander, & M. Santiff Mitchines of Informations, 101 Intel Contrast, 42 (19), 14.

$e \to 1$ is a superior to the process in the constraining $e \to 1$ is the dispersion of the large and the large of starter ( $M$ and M and M and M and M and M	statist 10.1 KW holes war servers it to 40% of the server interior response. The 30% of serverse is the servers happened and the servers is the servers is the servers happened and the servers is the serverse is the serverse servers is the server of servers is the servers is the servers is the server of servers is the servers is the serverse is the server of servers is the server of the serverse is the server of servers is the server of the serverse is the server of servers is the server of the serverse is the server of servers is the server of the serverse is the server of servers is the server of the serverse is the server of the server of the server of the serverse is the server of the server of the server of the serverse is the server of the server of the server of the serverse is the server of the server of the server of the serverse is the server of the server of the server of the serverse is the server of the server of the server of the serverse is the server of the server of the server of the serverse is the server of the server of the server of the serverse is the server of the server of the server of the serverse is the server of the server of the server of the serverse is the server of the server of the server of the serverse is the server of the server of the server of the serverse is the server of the server of the server of the server of the serverse of the server of the server of the server of the server of the serverse is the server of the server of the server of the server of the server of the server of the server of the server of the server of the server of the server of the server of the server of the server of the server of the server of the server of the server of the serv


1977. Sanger *et al.* I<sup>st</sup> Complete Organism 5375 bp



2000. Myers *et al.* I<sup>st</sup> Large WGS Assembly. Celera Assembler. 116 Mbp



1995. Fleischmann *et al.* 1<sup>st</sup> Free Living Organism TIGR Assembler. 1.8Mbp



1998. C.elegans SC I<sup>st</sup> Multicellular Organism BAC-by-BAC Phrap. 97Mbp





2001.Venter *et al.*, IHGSC Human Genome Celera Assembler/GigaAssembler. 2.9 Gbp

CARTPANDA 

2010. Li *et al.* I<sup>st</sup> Large SGS Assembly. SOAPdenovo 2.2 Gbp

Like Dickens, we must computationally reconstruct a genome from short fragments

# **Assembly Applications**

Novel genomes



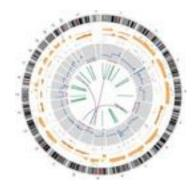


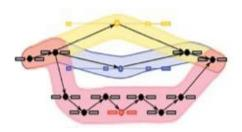
• Metagenomes



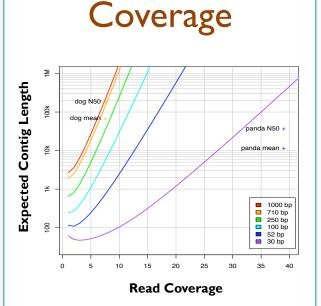


- Sequencing assays
  - Structural variations
  - Transcript assembly






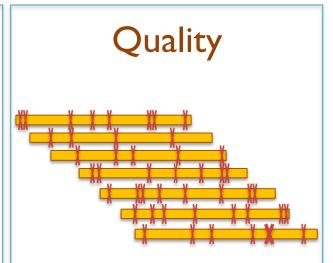
## Ingredients for a good assembly



#### High coverage is required

- Oversample the genome to ensure every base is sequenced with long overlaps between reads
- Biased coverage will also fragment assembly





### Reads & mates must be longer than the repeats

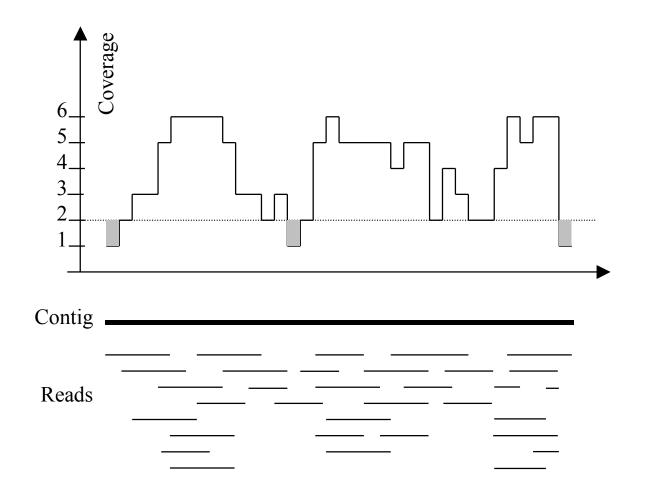
- Short reads will have *false overlaps* forming hairball assembly graphs
- With long enough reads, assemble entire chromosomes into contigs

#### Errors obscure overlaps

- Reads are assembled by finding kmers shared in pair of reads
- High error rate requires very short seeds, increasing complexity and forming assembly hairballs

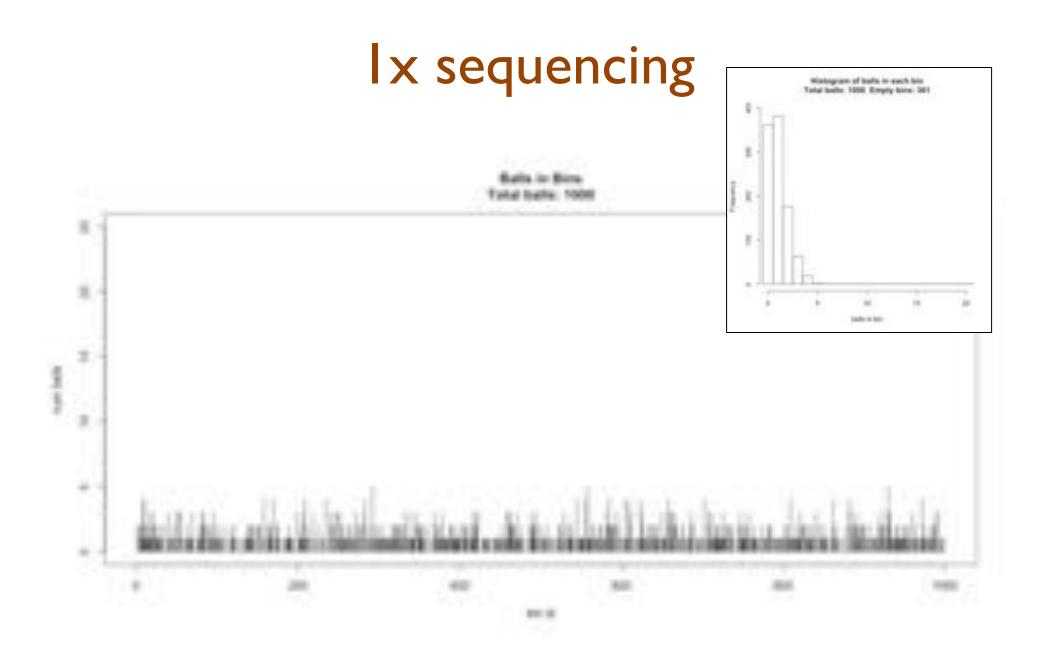
**Current challenges in de novo plant genome sequencing and assembly** Schatz MC, Witkowski, McCombie, WR (2012) *Genome Biology*. 12:243

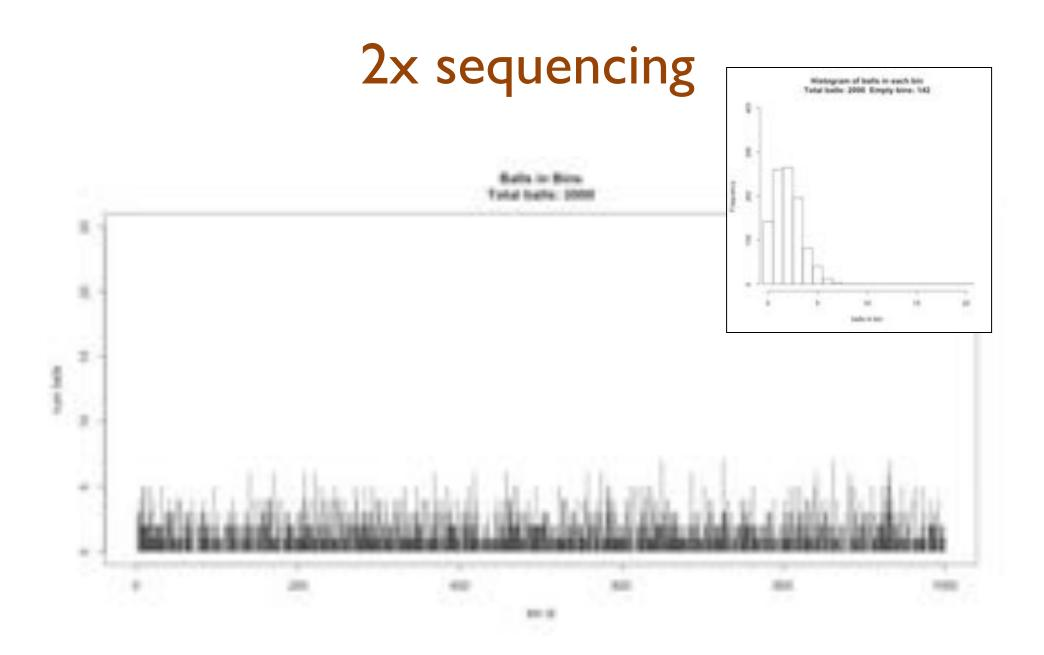
## Typical sequencing coverage

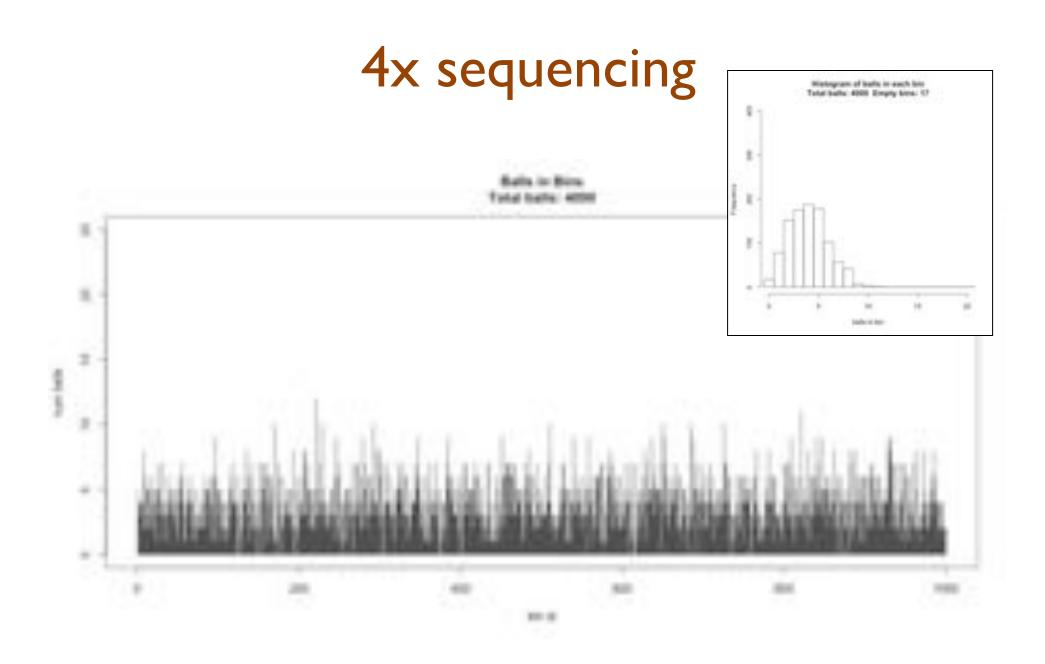


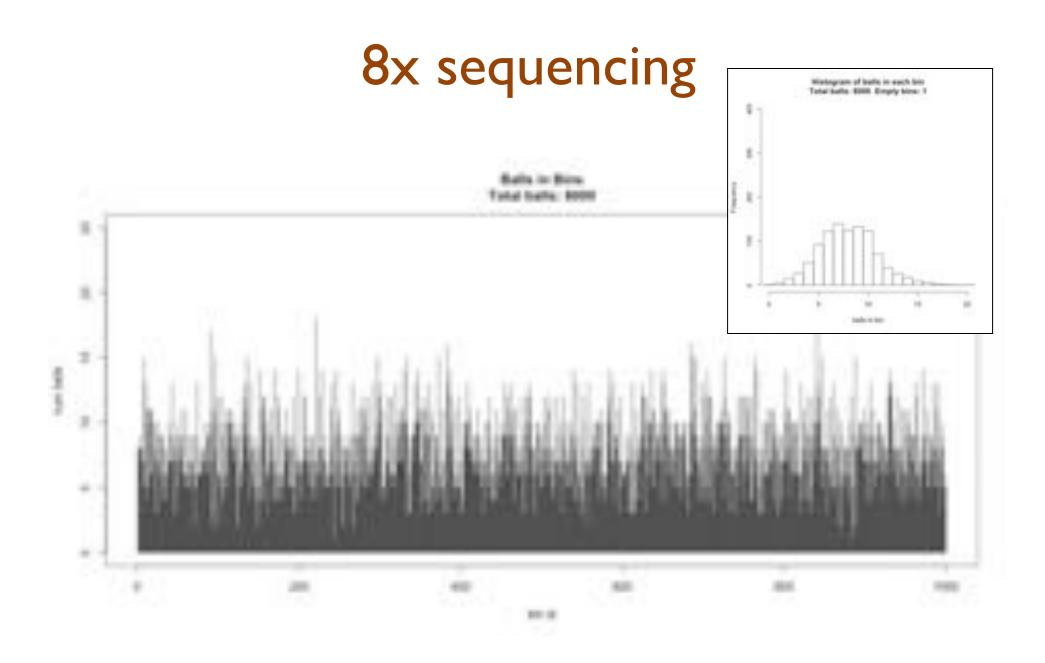
Imagine raindrops on a sidewalk

We want to cover the entire sidewalk but each drop costs \$1

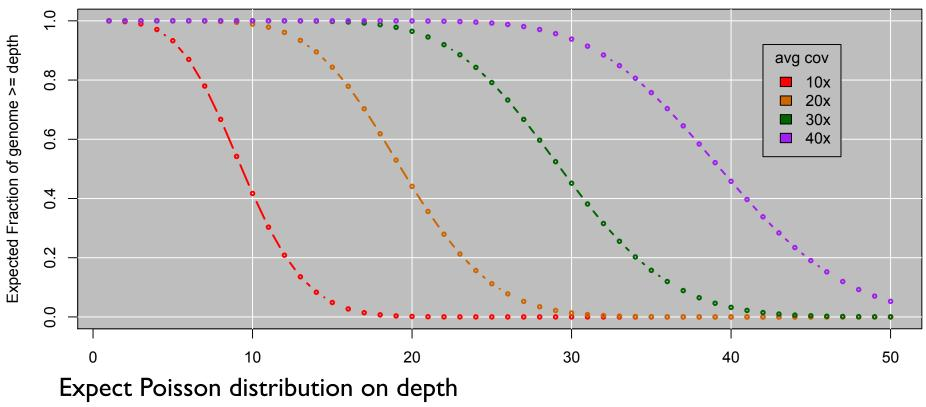








### Genome Coverage Distribution



• Standard Deviation = sqrt(cov)

This is the mathematically model => reality may be much worse

- Double your coverage for diploid genomes
- Can use somewhat lower coverage in a population to find common variants

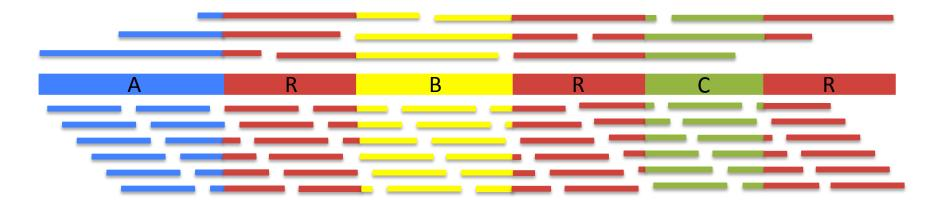
### Initial Assembly Attempts with early Illumina sequencers circa 2007-2008

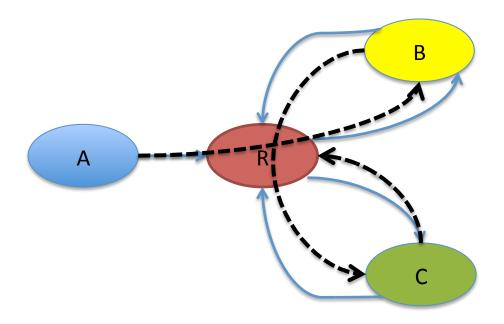
(older illumina PE76 library with small insert size -150bp)

-		NOTCOMPANY	Main sources to an	Table according tion
Vehiet	25X Neportare	134960	21833hp	325.8 Mbr
Veteral	SEX Apportune	41100	23099kp	401.6 Mbp
Abyse	25X Neporters	185360	136Mitp	288.4 Mbp
Altyte	SCX Neportare	294799	3488396	317.4 Mit
Alayse	30K peach	212310	2707Hp	187.2 Mbp

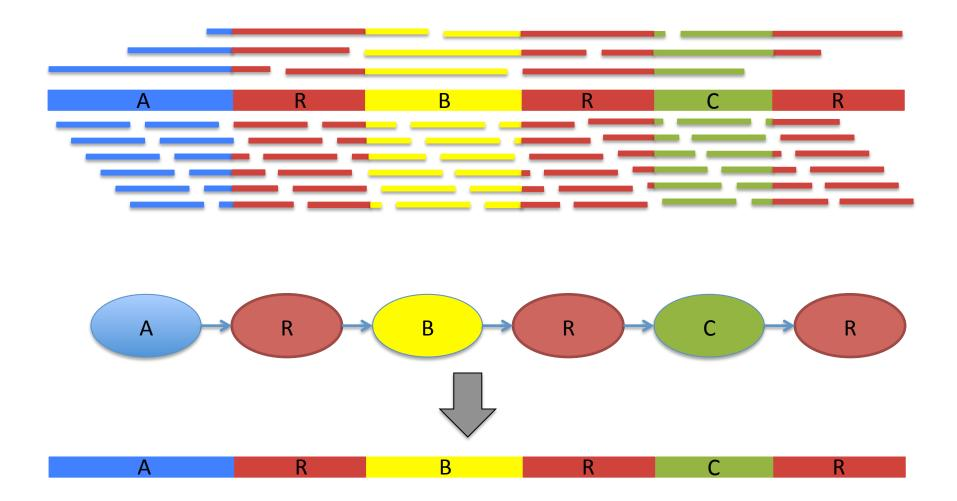
W.R. McCombie

### Assembly Complexity





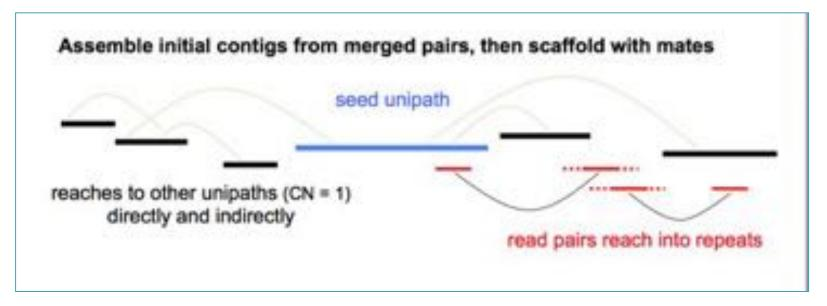
## Assembly Complexity



#### The advantages of SMRT sequencing Roberts, RJ, Carneiro, MO, Schatz, MC (2013) *Genome Biology*. 14:405

## Short Read Assembly with ALLPATHS

Libraries (insert types)	Fragment size (bp)	Read length (bases)	Sequence coverage (x)	Required
Fragment	180*	≥ 100	45	yes
Short jump	3,000	≥ 100 preferable	45	yes
Long jump	6,000	≥ 100 preferable	5	no**
Fosmid jump	40,000	≥ 26	1	no**



High-quality draft assemblies of mammalian genomes from massively parallel sequence data

Gnerre et al (2010) PNAS. doi: 10.1073/pnas.1017351108



## Population structure of Oryza sativa

### Indica

Total Span: 344.3 Mbp Contig N50: 22.2kbp

### Aus

Total Span: 344.9Mbp Contig N50: 25.5kbp

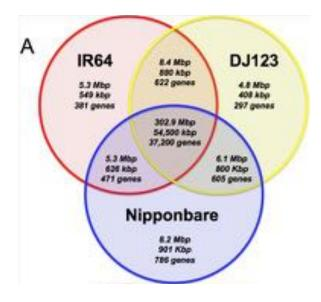
### Nipponbare

Total Span: 354.9Mbp Contig N50: 21.9kbp

Whole genome de novo assemblies of three divergent strains of rice (O. sativa) documents novel gene space of aus and indica Schatz, Maron, Stein et al (2014) Genome Biology. 15:506 doi:10.1186/s13059-014-0506-z

# Oryza sativa Gene Diversity

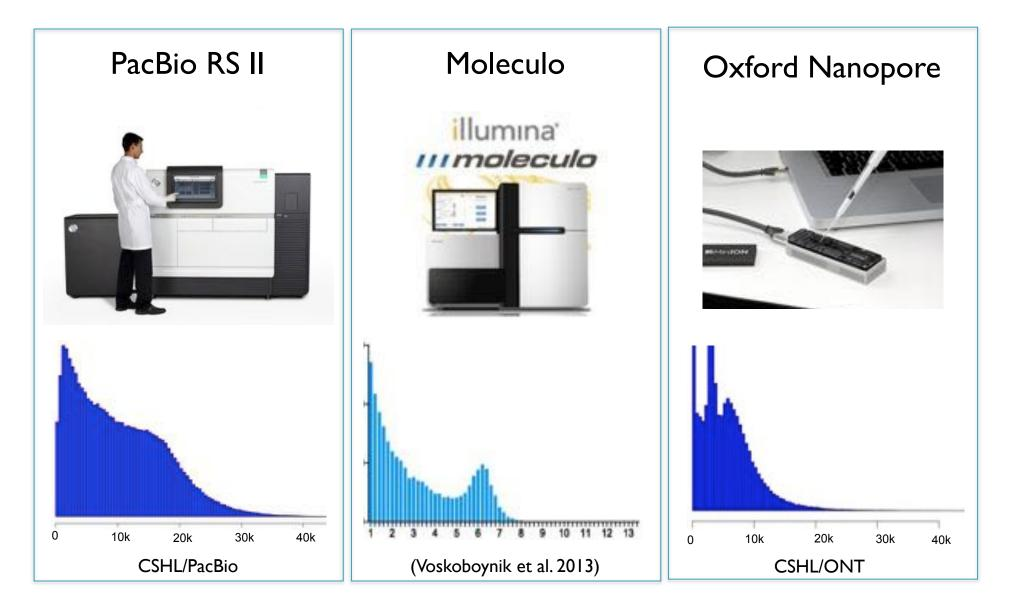
- Very high quality representation of the "gene-space"
  - Overall identity ~99.9%
  - Less than 1% of exonic bases missing
- Genome-specific genes enriched for disease resistance
  - Reflects their geographic and environmental diversity
- Assemblies fragmented at (high copy) repeats
  - Difficult to identify full length gene models and regulatory features



#### **Overall sequence content**

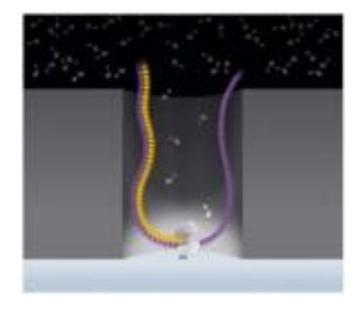
In each sector, the top number is the total number of base pairs, the middle number is the number of exonic bases, and the bottom is the gene count. If a gene is partially shared, it is assigned to the sector with the most exonic bases.

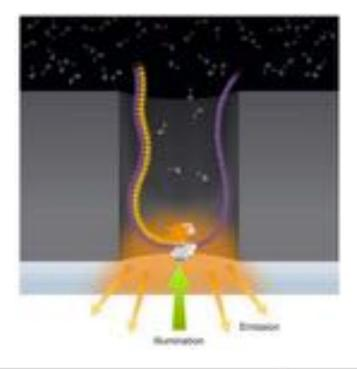
## Long Read Sequencing Technology

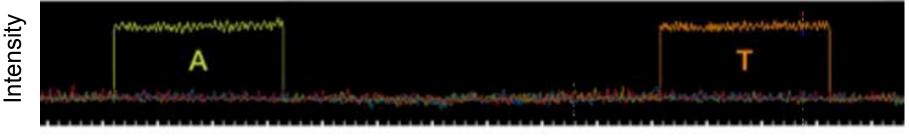


### PacBio SMRT Sequencing

Imaging of fluorescently phospholinked labeled nucleotides as they are incorporated by a polymerase anchored to a Zero-Mode Waveguide (ZMW).



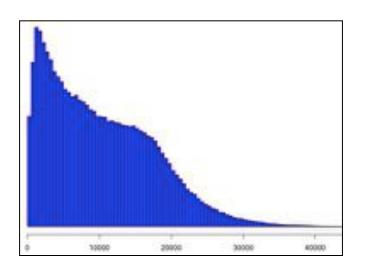




Time

http://www.pacificbiosciences.com/assets/files/pacbio\_technology\_backgrounder.pdf

## SMRT Sequencing Data




Match	83.7%		
Insertions	11.5%		
Deletions	3.4%		
Mismatch	1.4%		


TTGTAAGCAGTTGAAAACTATGTGT <mark>G</mark> GATTTAG <mark>A</mark> ATAAAGAACATG <mark>A</mark> AAG 
ATTATAAA-CAGTTGATCCATT-AGAAGA-AAACGCAAAAGGC <mark>G</mark> GCTAGG 
CAACCTTGAATGTAATCGCACTTGAAGAACAAGATTTTATTCCGCGCCCC 
T <mark>A</mark> ACGAATC <mark>A</mark> AGATTCTGAAAACA <mark>C</mark> AT-AT <mark>AACA</mark> ACCTCCAAAA-CACAA 
–AGGAGG <mark>GGAAAGGGGGG</mark> GAATATCT–AT <mark>A</mark> AAAGATTACAAATT <mark>A</mark> GA–TGA 
ACT-AATTCACAA <mark>T</mark> A-AATAACACTTTTA-ACA <mark>G</mark> AATTGAT-GGAA-GTT 
TC <mark>G</mark> GAGAGATCC <mark>A</mark> AAACAAT <mark>G</mark> GGC-ATCG <mark>C</mark> CTTTGA-GTTAC-AATCAAA 
ATCCAGT <mark>G</mark> GAAAATATA <mark>AT</mark> TTATGC <mark>A</mark> ATCCA <mark>G</mark> GAACTTATTCACAATTAG 

Sample of 100k reads aligned with BLASR requiring >100bp alignment

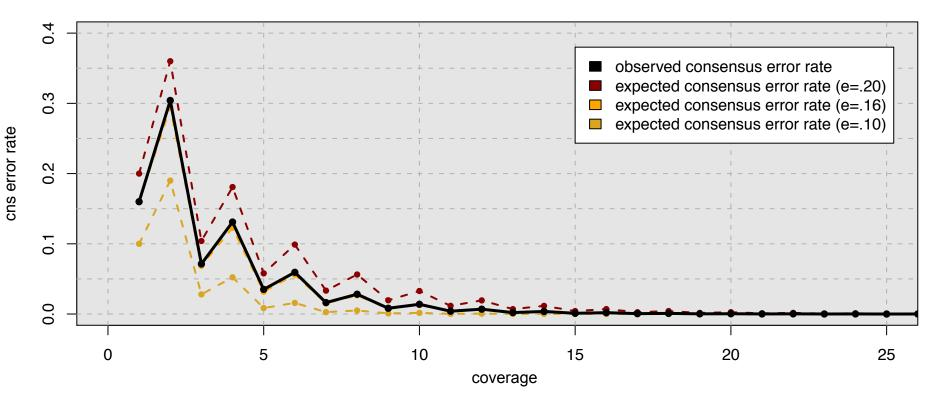
## Single Molecule Sequencing



## "Corrective Lens" for Sequencing



# **Consensus Accuracy and Coverage**



### Coverage can overcome random errors

- Dashed: error model from binomial sampling
- Solid: observed accuracy

Koren, Schatz, et al (2012) Nature Biotechnology. 30:693–700

$$CNS Error = \sum_{i=\lceil c/2 \rceil}^{c} \binom{c}{i} (e)^{i} (1-e)^{n-i}$$

## PacBio Assembly Algorithms

PBJelly	PacBioToCA & ECTools	HGAP & Quiver
		Pr(R   T)       Quiver Performance Results $K$ Comparison to Reference Genome (M. ruber; 3.1 MB; SMRT* Cells) $T$ $T$ $K$ $R$ <tr< td=""></tr<>
Gap Filling and Assembly Upgrade	Hybrid/PB-only Error Correction	PB-only Correction & Polishing
English et al (2012)	Koren, Schatz, et al (2012)	Chin et al (2013)
PLOS One. 7(11): e47768	Nature Biotechnology. 30:693–700	Nature Methods. 10:563–569

< 5x

PacBio Coverage

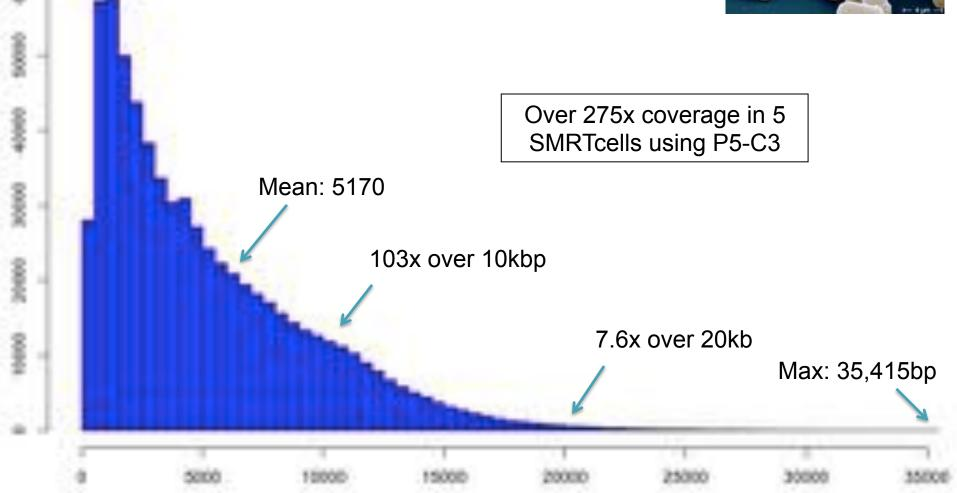
> 50x

### S. pombe dg21

PacBio RS II sequencing at CSHL

 Size selection using an 7 Kb elution window on a BluePippin<sup>™</sup> device from Sage Science





### S. pombe dg21

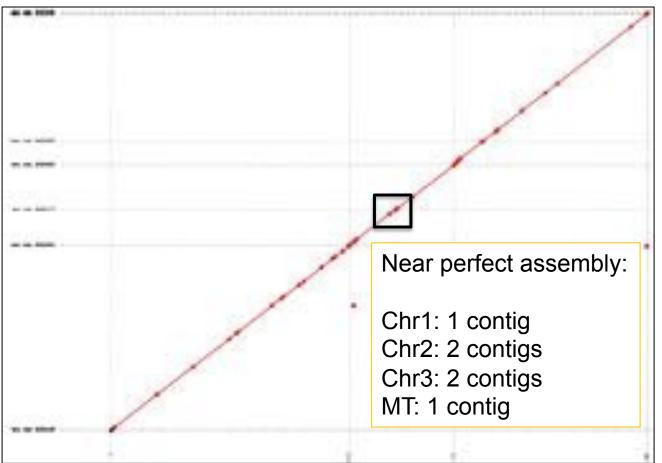
ASM294 Reference sequence

• 12.6Mbp; 3 chromo + mitochondria; N50: 4.53Mbp

PacBio assembly using HGAP + Celera Assembler

• 12.7Mbp; 13 non-redundant contigs; N50: 3.83Mbp; >99.98% id





### S. pombe dg21

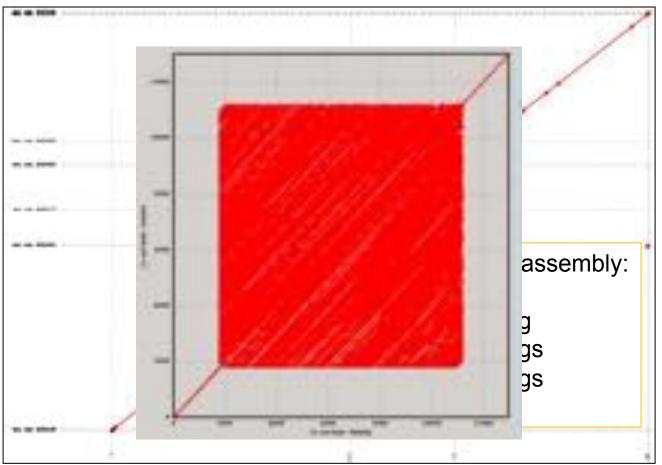
ASM294 Reference sequence

• 12.6Mbp; 3 chromo + mitochondria; N50: 4.53Mbp

PacBio assembly using HGAP + Celera Assembler

• 12.7Mbp; 13 non-redundant contigs; N50: 3.83Mbp; >99.98% id



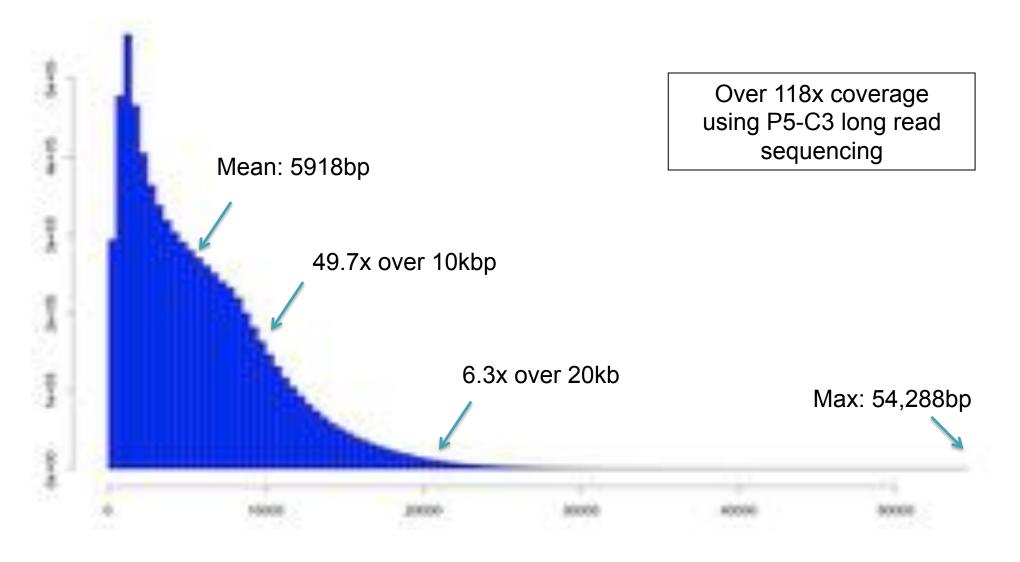


## O. sativa pv Indica (IR64)

PacBio RS II sequencing at PacBio

 Size selection using an 10 Kb elution window on a BluePippin<sup>™</sup> device from Sage Science






## O. sativa pv Indica (IR64)

Genome size: ~370 Mb Chromosome N50: ~29.7 Mbp



Assembly	Contig	8	]			
MiSeq Fragments 25x 456bp (3 runs 2x300 @ 450 FLASH)	NG50 I 9 kbp	anos		22.7x <b>(disca</b>	53,652 over 10 <b>rded re</b>	bp kbp <b>ads</b>
"ALLPATHS-recipe" 50x 2x100bp @ 180 36x 2x50bp @ 2100 51x 2x50bp @ 4800	I8 kbp	9007		Delov	v 8500k	<i>ס</i> ף)
HGAP 22.7x @ 10kbp	4.0 Mbp					
Nipponbare BAC-by-BAC Assembly	5.1 Mbp	15000	20000	30000	4008	50005

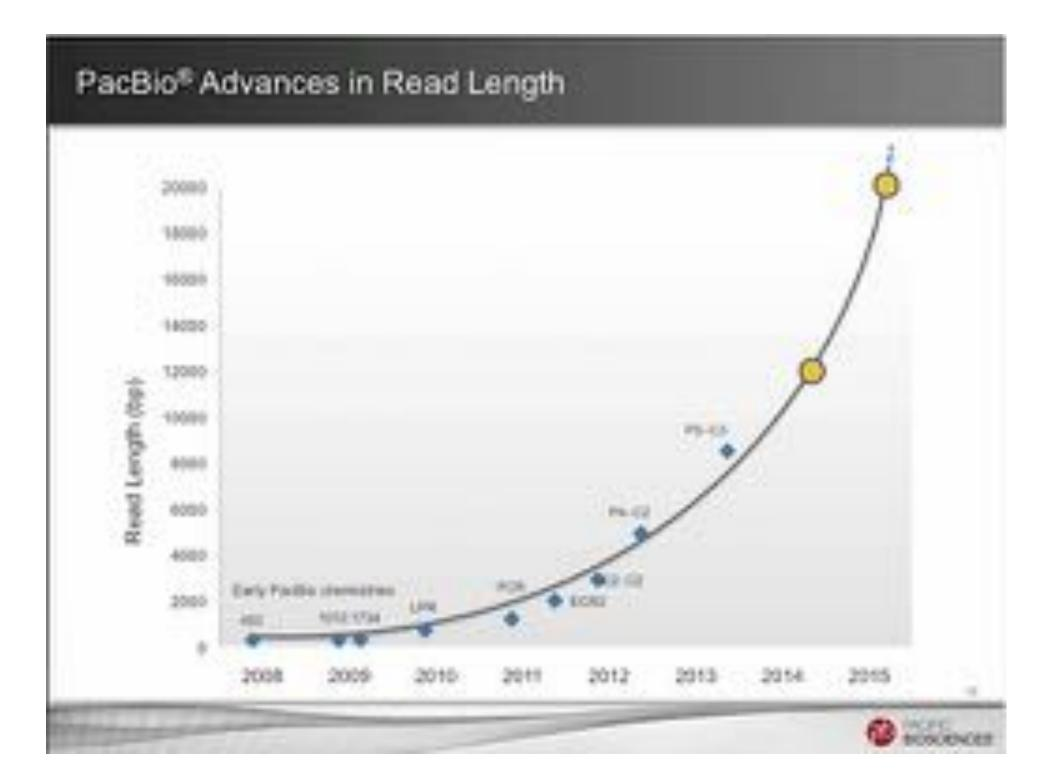
## **Current Collaborations**

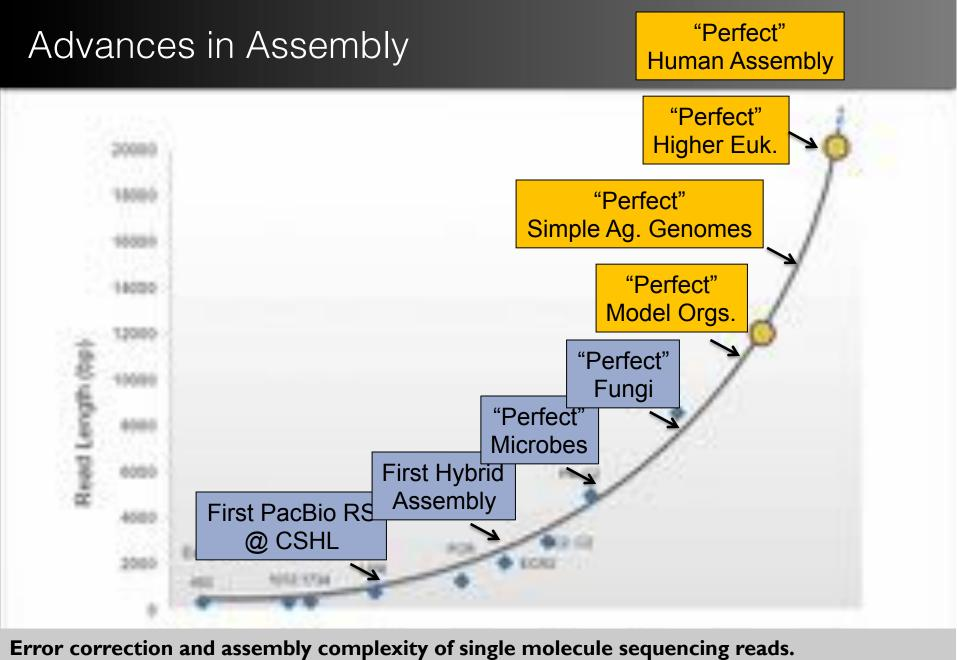


Asian Sea Bass Temasek Life Sciences

Hannon

P. hominis NYU






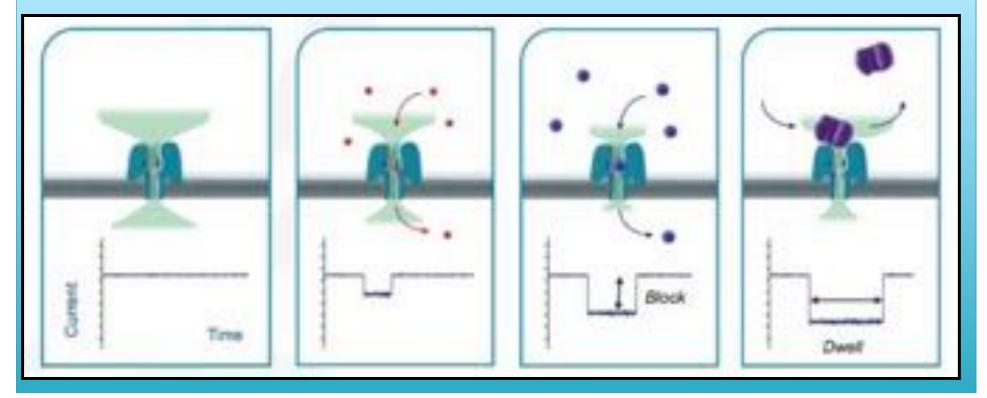
Lee, H\*, Gurtowski, J\*, Yoo, S, Marcus, S, McCombie, WR, Schatz, MC http://www.biorxiv.org/content/early/2014/06/18/006395

# Oxford Nanopore MinION

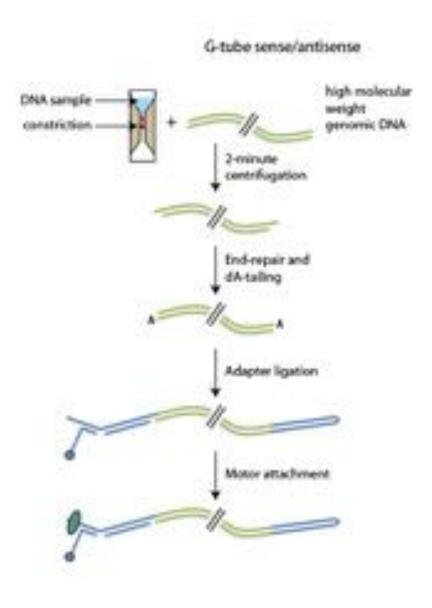


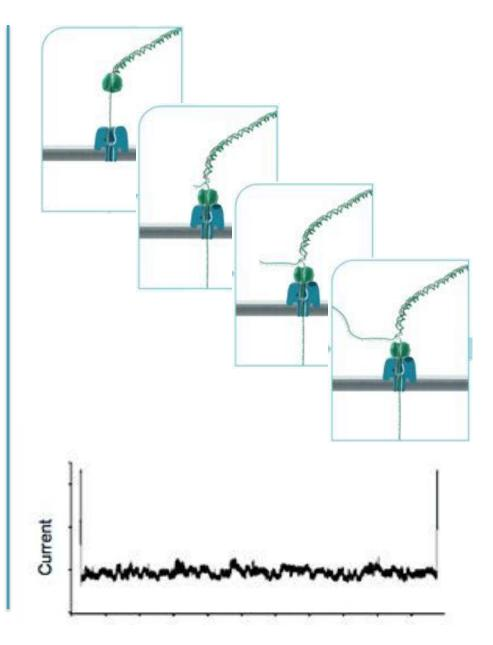


- Thumb drive sized sequencer
   powered over USB
- Capacity for 512 reads at once
- Senses DNA by measuring changes to ion flow

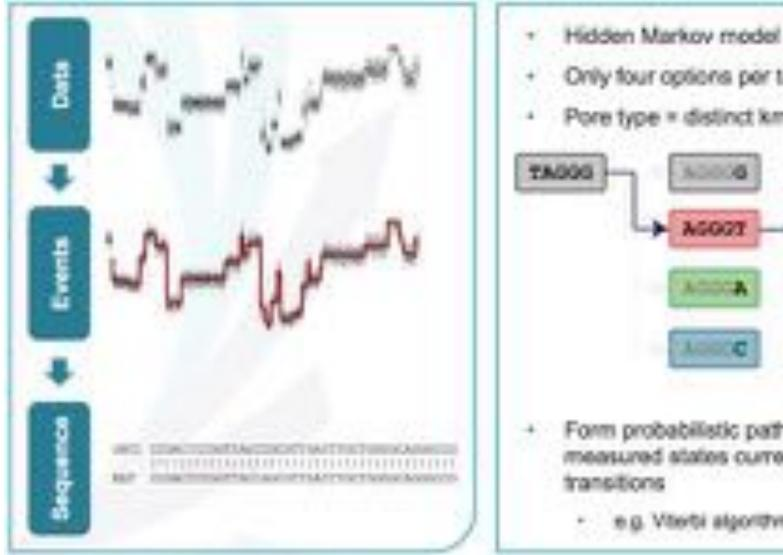


# Nanopore Sequencing



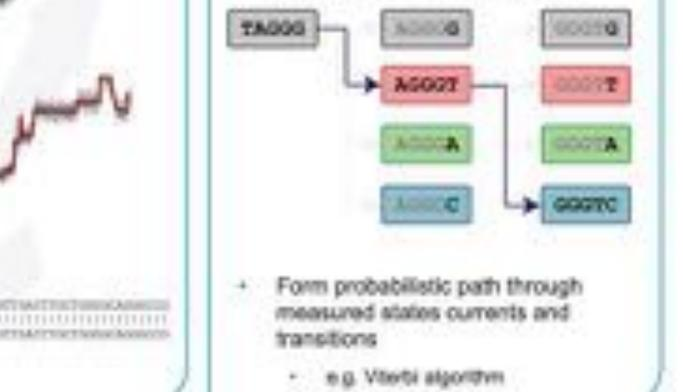


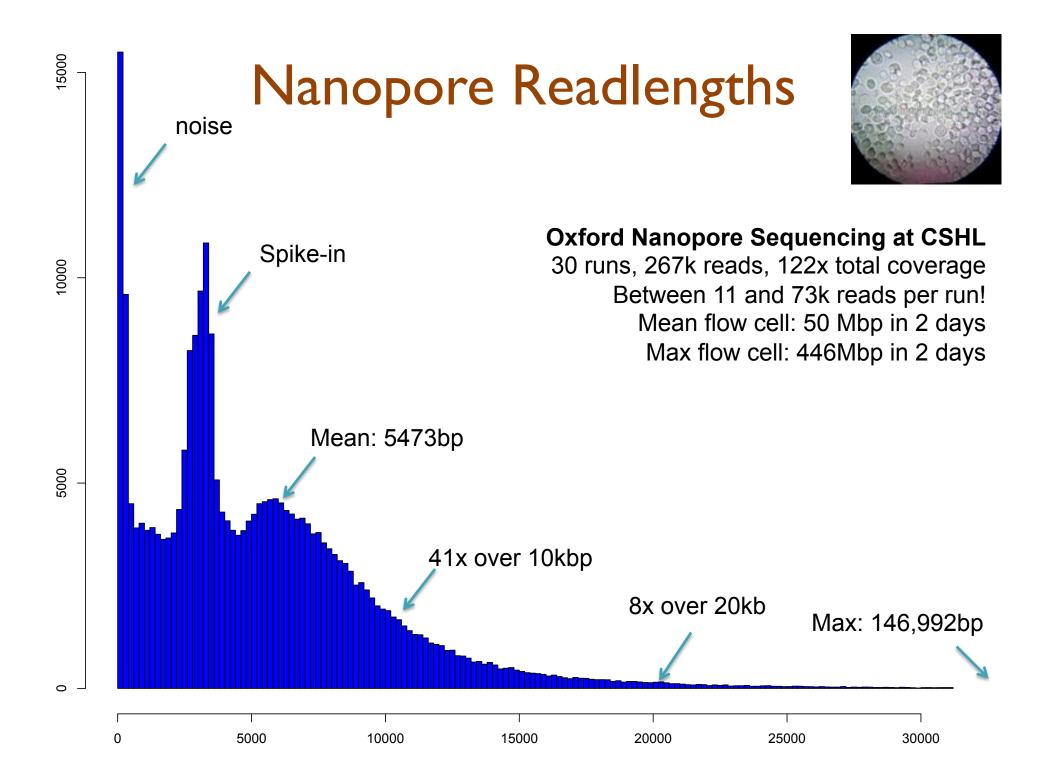
# Nanopore Basecalling



Basecalling currently performed at Amazon with frequent updates to algorithm

- Only four options per transition
- Pore type = distinct kmer length



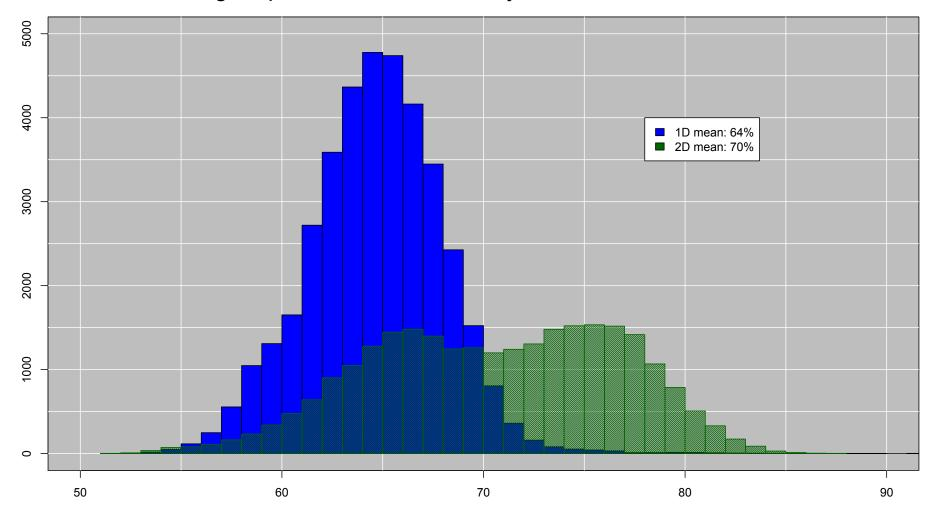


# Nanopore Accuracy



Alignment Quality (BLASTN)

Of reads that align, average ~64% identity "2D base-calling" improves to ~70% identity

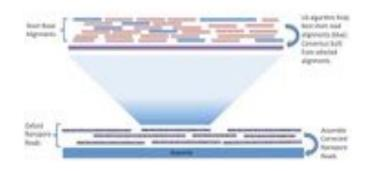


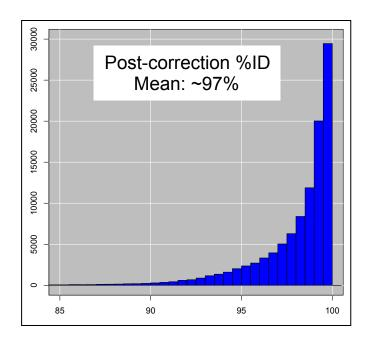
# NanoCorr: Nanopore-Illumina Hybrid Error Correction

https://github.com/jgurtowski/nanocorr

- I. BLAST Miseq reads to all raw Oxford Nanopore reads
- 2. Select non-repetitive alignments
  - First pass scans to remove
     "contained" alignments
  - Second pass uses Dynamic Programming (LIS) to select set of high-identity alignments with minimal overlaps
- 3. Compute consensus of each Oxford Nanopore read
  - Currently using Pacbio's pbdagcon







# Long Read Assembly

S288C Reference sequence

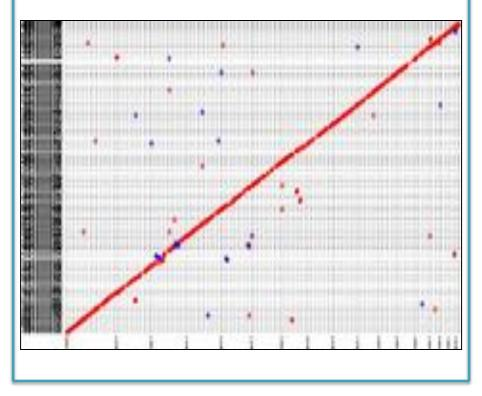
• 12.1Mbp; 16 chromo + mitochondria; N50: 924kbp

#### Illumina MiSeq

illumina

30x, 300bp PE (Flashed)

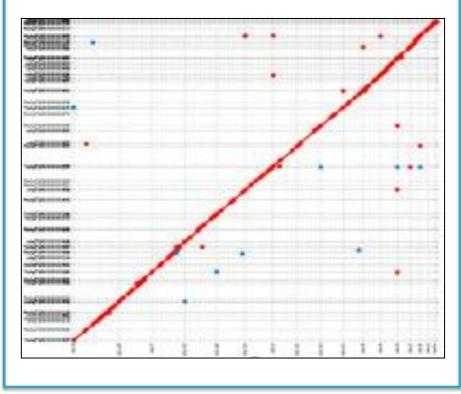
- 6953 non-redundant contigs
- N50:59kbp >99.9% id

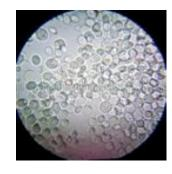




NanoCorr + Celera Assembler

- 214 non-redundant contigs
- N50: 472kbp >99.78% id






### **Genomic Futures?**



## Assembly Summary



Assembly quality depends on

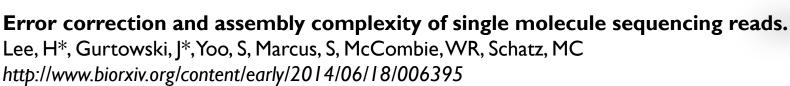
- I. Coverage: low coverage is mathematically hopeless
- 2. Repeat composition: high repeat content is challenging
- 3. Read length: longer reads help resolve repeats
- 4. Error rate: errors reduce coverage, obscure true overlaps
- Assembly is a hierarchical, starting from individual reads, build high confidence contigs/unitigs, incorporate the mates to build scaffolds
  - Extensive error correction is the key to getting the best assembly possible from a given data set
- Watch out for collapsed repeats & other misassemblies
  - Globally/Locally reassemble data from scratch with better parameters & stitch the 2 assemblies together

#### What should we expect from an assembly?

Analysis of dozens of genomes from across the tree of life with real and simulated data

#### Summary & Recommendations

- < 100 Mbp: HGAP/PacBio2CA @ 100x PB C3-P5 expect near perfect chromosome arms
- < IGB: HGAP/PacBio2CA @ 100x PB C3-P5 high quality assembly: contig N50 over IMbp
- > IGB: hybrid/gap filling
   expect contig N50 to be 100kbp 1Mbp
- > 5GB: Email mschatz@cshl.edu





### Acknowledgements

#### Schatz Lab

Rahul Amin Tyler Gavin James Gurtowski Han Fang Hayan Lee Maria Nattestad Aspyn Palatnick Srividya Ramakrishnan 7ak Lemmon Eric Biggers Ke Jiang Shoshana Marcus Giuseppe Narzisi **Rachel Sherman Greg Vurture Alejandro Wences** 

#### <u>CSHL</u>

Hannon Lab Gingeras Lab Jackson Lab Hicks Lab **Iossifov Lab** Levy Lab Lippman Lab Lyon Lab Martienssen Lab McCombie Lab Tuveson Lab Ware Lab Wigler Lab

IT & Meetings Depts. Pacific Biosciences Oxford Nanopore





National Human Genome Research Institute



SFARI SIMONS FOUNDATION AUTISM RESEARCH INITIATIVE



Thank you http://schatzlab.cshl.edu @mike\_schatz